









Model Number

ML4.2-8-H-40-IR/40b/95/110

Background suppression sensor with 4-pin, M8 x 1 connector

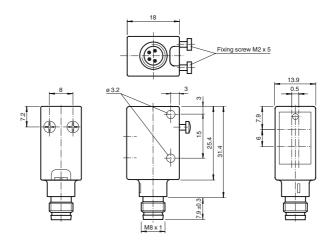
Features

- Precise background suppression
- Very small black-white difference
- Small, sharp light spot
- Highly visible LEDs for Power-On, switching status, short-circuit, and undervoltage
- Metal-reinforced fastening holes
- Tamper-proof version with no adjustments
- Push-pull output

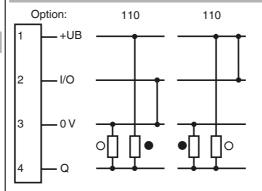
Product information

The ML4.2 series is characterized by a robust, powerful and standard design in a miniature housing. The housing offers IP67/ IP69K degree of protection, a scratch- and chemical-resistant lens, highly visible LEDs and robust all-metal bushings for mounting. Adjustable and tamper-proof sensors are available with a universal push-pull output and an electrical light ON/dark ON switch. The sensors have a high ambient light limit. Reflections from the background are suppressed. The unusually small, sharp light spot and the quick response time offer maximum switching precision on object edges.. Both red and infrared light sources are available. A high-performance fixed focus background suppressor is a useful feature. The sensors are suitable for precise object detection and open up a wide range of application

Dimensions



Electrical connection

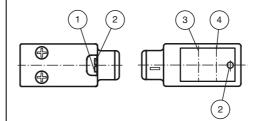


- O = Light on
- = Dark on

Pinout



Indicators/operating means



	1	operating display	green
	2	indication of the switching state	yellow
	3	receiver axis	
	4	emitter axis	

Technical data General specifications Detection range 10 ... 40 mm 10 ... 50 mm Detection range max. starts from 50 mm Background suppression Light source modulated infrared light, 880 nm Light type Black/White difference (6 %/90 %) approx. 3 mm Diameter of the light spot approx. 3 mm at 40 mm Angle of divergence approx. 5 Ambient light limit Continuous light 40000 Lux 5000 Lux Modulated light Functional safety related parameters 1940 a MTTF_d Mission Time (T_M) 20 a 0 % Diagnostic Coverage (DC) Indicators/operating means Operation indicator LED green, statically lit Power on , Undervoltage indicator: Green LED, pulsing (approx. 0.8 Hz), short-circuit: LED green flashing (approx. 4 Hz) Function indicator LED yellow: lights when object is detected **Electrical specifications** 10 ... 30 V DC Operating voltage U_{B} Ripple 10 % No-load supply current I_0 < 25 mA Output Switching type light/dark on electrically switchable Signal output Push-pull output, short-circuit protected, reverse polarity protecmax. 30 V DC Switching voltage Switching current max. 100 mA ≤ 2.5 V DC Voltage drop U_{d} Switching frequency 1000 Hz Response time 0.5 ms **Ambient conditions** -20 ... 60 °C (-4 ... 140 °F) Ambient temperature Storage temperature -20 ... 75 °C (-4 ... 167 °F) **Mechanical specifications** IP67 / IP69K Degree of protection Connection M8 x 1 connector, 4-pin Material Housing ABS Optical face glass pane approx. 10 g Mass Compliance with standards and directives Standard conformity Product standard EN 60947-5-2:2007 IEC 60947-5-2:2007 Shock and impact resistance IEC / EN 60068. half-sine, 40 g in each X, Y and Z directions IEC / EN 60068-2-6. Sinus. 10 -150 Hz, 5 g in each X, Y and Z Vibration resistance directions Approvals and certificates CE conformity ves **UL** approval

Accessories

OMH-4.1

Mounting Clamp

OMH-ML6

Mounting bracket

OMH-ML6-U

Mounting bracket

OMH-ML6-Z

Mounting bracket

V31-GM-2M-PVC

Female cordset, M8, 4-pin, PVC cable

V31-WM-2M-PVC

Female cordset, M8, 4-pin, PVC cable

Other suitable accessories can be found at www.pepperl-fuchs.com

PEPPERL+FUCHS

2

CCC approval

CCC approval / marking not required for products rated ≤36 V

Curves/Diagrams

