



(E

Model Number

RAL70-IR/32/98

Slot grid sensor with 3-pin, M8 x 1 connector

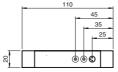
Features

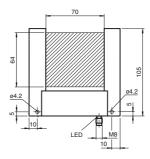
- · Compact slot grid sensor
- Open frame with wide detection area
- Optimized for the detection of small
- Option to suppress stationary objects
- Detection of very small guided and non-guided parts in free fall

Product information

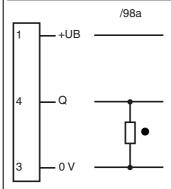
Slot grid sensors are ideal for filling and counting objects in feed devices. In contrast to standard photoelectric slot sensors, the slot grid sensors have an entire field for object detection with a maximum response time of $100\,\mu s$ and a minimum object size of 1 mm. When using dynamic mode, only moving objects are detected.

Dimensions





Electrical connection

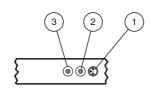


- O = Light on
- = Dark on

Pinout



Indicators/operating means



1	Functional display	yellow	
2	Time/static		

3 Sensitivity adjuster

Technical data			
General specifications			
Light source		IRED	
Light type		modulated infrared light	
Marking		CE	
Fork width		70 mm	
Ambient light limit		10000 Lux	
Resolution		1 mm	
Temperature influence		< 10 %	
active zone		70 mm x 64 mm	
Indicators/operating means			
Function display		LED, yellow	
Controls		sensitivity adjustment	
Controls		Time adjuster for Pulse stretching and Dynamic/static operation	
Electrical specifications			
Operating voltage	U _B	24 V DC ± 20 %	
No-load supply current	I ₀	< 70 mA	
Output			
Switching type		dark on	
Signal output		1 PNP output, short-circuit protected, reverse polarity protected, open collector	
Switching voltage		max. 30 V DC	
Switching current		200 mA	
Voltage drop	U_d	< 2.5 V	
Switching frequency	f	5000 Hz	
Repeat accuracy	R	0.1 mm	
Pulse extension		0.1 150 ms	
Standard conformity			
Standards		EN 60947-5-2	
Ambient conditions			
Ambient temperature		-10 60 °C (14 140 °F)	
Mechanical specifications			
Protection degree		IP67	
Connection		M8 connector, 3-pin	
Material			
Housing		black anodized aluminum	
Optical face		glass	
Mass		300 g	

Resolution

Potentiometer setting	RAL-50	RAL-70	RAL-100	RAL-150
Minimal	0.5 mm	0.8 mm	1.0 mm	1.2 mm
Center	4.0 mm	8.0 mm	10.0 mm	15.0 mm
Maximum	8.0 mm	15.0 mm	25.0 mm	50.0 mm

The information on the maximum resolution (smallest detectable object) relates to the center of the slot grid sensor.

Configuration information

The device is set to large parts by turning the sensitivity adjustment potentiometer clockwise and to small parts by turning the sensitivity adjustment potentiometer counterclockwise.

The "time/static" potentiometer can be used both to select pulse extension in dynamic operation and to select static/dynamic operation. Static operation is selected by turning the potentiometer counterclockwise as far as it will go. Pulse extension is set to 1 ms. Pulse extension can be adjusted between 150 ms and 0 ms by turning the potentiometer clockwise.

In static operation, the output remains set while the object is within the frame. The switching threshold is not automatically tracked in this operating mode. Temperature fluctuations and dirt may trigger a switching operation.

In dynamic operation, the output is set only to the specified pulse extension. Objects that extend into the frame are hidden.

If the device becomes dirty in dynamic operation, the output is set statically at 50% reception signal.

Accessories

V3-GM-2M-PUR

Cable socket, M8, 3-pin, PUR cable

V3-WM-2M-PUR

Cable socket, M8, 3-pin, PUR cable

Other suitable accessories can be found at www.pepperl-fuchs.com

